

PHILIPPINE INFLATION RATE JULY 2021 (2012=100)



Headline Inflation Rate



National Capital Region (NCR)

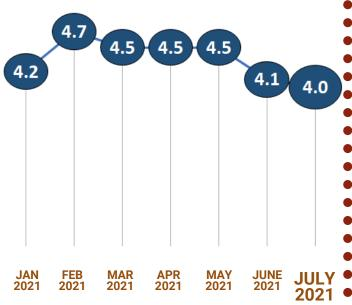
Areas Outside National Capital Region (AONCR)

JUNE 2021



JULY 2021

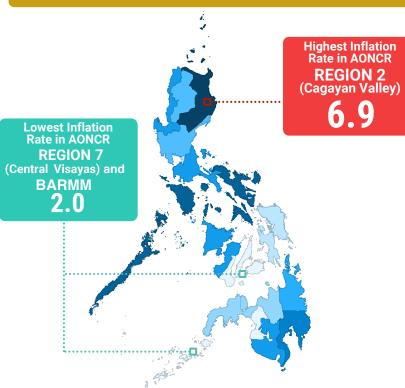
Monthly Inflation Rates



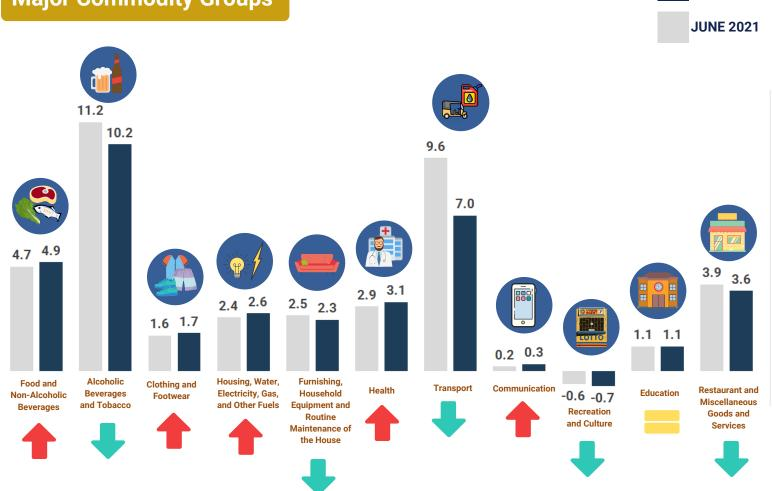
AVERAGE INFLATION*

*The year-on-year change of average CPI for January to July, 2021 vs 2020


Inflation Rates for Areas Outside NCR



Major Commodity Groups



Food Inflation 5.1



7 🦇 16.0

Other Cereals, Flour, Cereal Preparation, Bread, Pasta and Other Bakery Products Meat

Milk, Cheese & Eggs

Food Products N.E.C.

SUGAR

Sugar, Jam, Honey, Chocolate and Confectionery

Icons from flaticon.com Infographics created at canva.com

increased relative to June 2021 Inflation

decreased relative to June 2021 Inflation

/PhilippineStatisticsAuthority



same as June 2021 Inflation



