

## VITAL STATISTICS 2019 **JANUARY - SEPTEMBER**

MAR •

11.5%

36,760

JUN

11.2%

36.071

**7.7%** 24,704

(9,484)

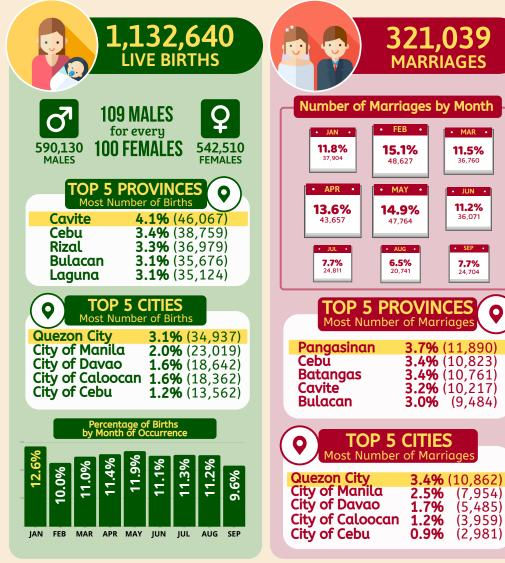
(7,954)

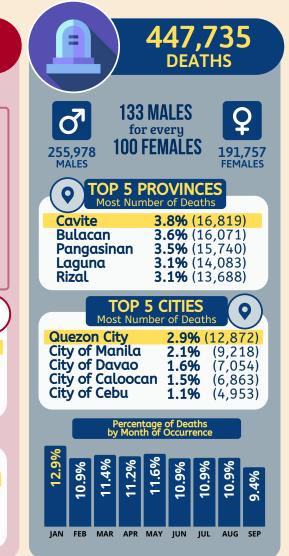
(5, 485)

(3,959)

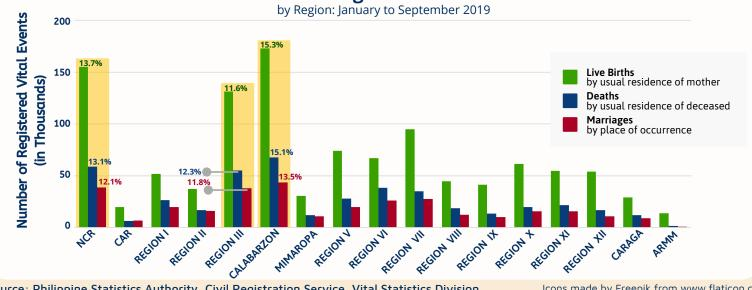
(2,981)

0





Number of Registered Vital Events



## Source: Philippine Statistics Authority, Civil Registration Service, Vital Statistics Division

Icons made by Freepik from www.flaticon.com

 Figures are not adjusted for under-registration. The data presented herein are registered events that occurred from January to September 2019, processed by PSA-CRS until December 2019.
Cumulative figures for January to June reflect updates received in the previous months.

Counts on Births include babies born in the Philippines whose mother's usual residence is in a foreign country. • Counts on Deaths include individuals who died

in the Philippines whose usual residence is in a foreign country.



PHILIPPINE STATISTICS AUTHORITY



**REPUBLIC OF THE PHILIPPINES** 

info@psa.gov.ph

PhilippineStatisticsAuthority