

PHILIPPINE INFLATION RATE FOR THE BOTTOM 30% INCOME HOUSEHOLDS **MARCH 2021**



Inflation Rate for the Bottom 30% Income Households



National Capital Region (NCR)

MARCH

FEBRUARY 2021



Areas Outside National Capital Region

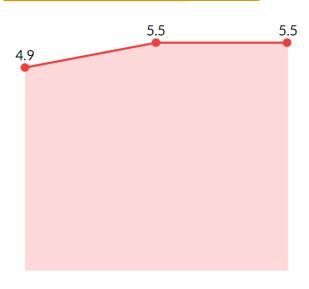
(AONCR)

MARCH

FEBRUARY



Monthly Inflation Rates



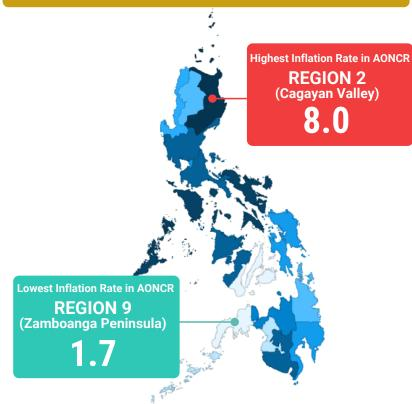
JANUARY 2021

FEBRUARY 2021

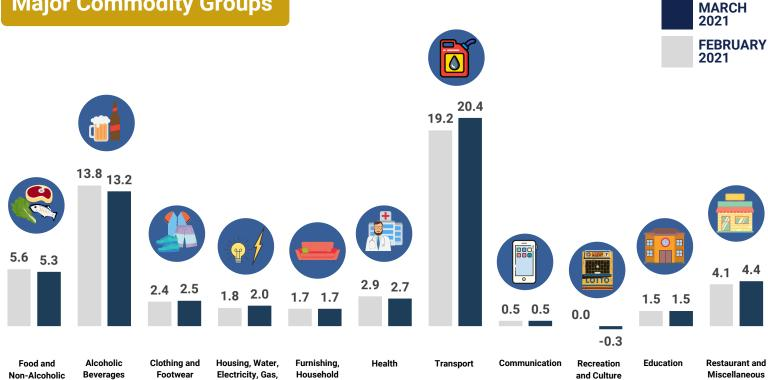
MARCH 2021

AVERAGE 5.3

Inflation Rates for Areas Outside NCR



Major Commodity Groups



Beverages

and Tobacco

and Other Fuels

Equipment and Routine Maintenance of the House

and Culture

Goods and Services



Food Inflation 5.5















ood Products









Cereals, Flour, I Preparation, , Pasta and Other







Sugar, Jam, Honey, Chocolate and onfectionery



increased relative to February 2021 Inflation decreased relative to February 2021 Inflation





same as February 2021 Inflation



/PhilippineStatisticsAuthority