

PHILIPPINE INFLATION RATE FOR THE BOTTOM 30% INCOME HOUSEHOLDS **APRIL 2021**



Inflation Rate for the Bottom 30% Income Households



National Capital Region (NCR)

APRIL 2021

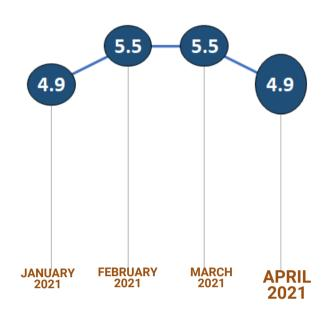


Areas Outside National Capital Region (AONCR)

MARCH 2021

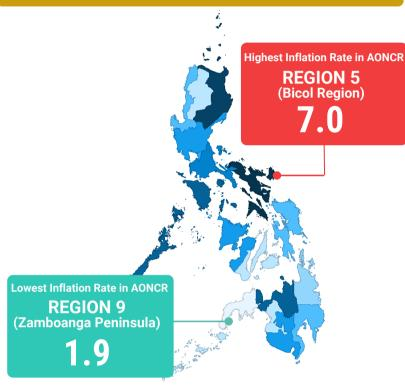


Monthly Inflation Rates

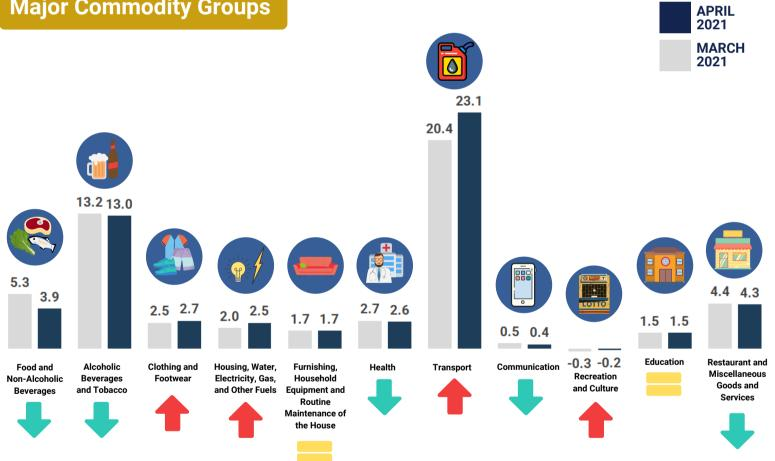


AVERAGE 5.2

Inflation Rates for Areas Outside NCR



Major Commodity Groups



Food Inflation 4.1







reals, Flour,





Milk, Cheese & Eggs



Oils and **Fats**

















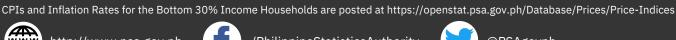
Sugar, Jam, Honey, Chocolate and Confectionery



increased relative to March 2021 Inflation



decreased relative to March 2021 Inflation



same as March 2021 Inflation

606