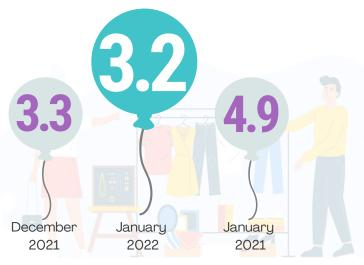


PHILIPPINE INFLATION RATE

FOR THE BOTTOM 30% INCOME HOUSEHOLDS JANUARY 2022 (2012=100)

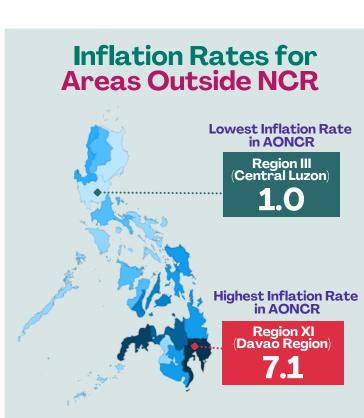



Inflation Rate for the **Bottom 30% Income Households**



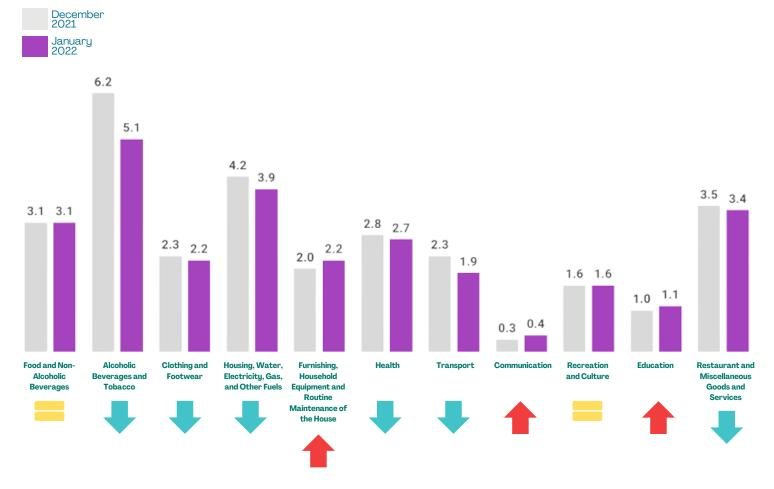
National Capital Region (NCR)







Major Commodity Groups



Food Inflation Rice Fish Meat Other Cereals, Flour, Cereal Vegetables Preparation, Bread, Pasta and Other Bakery Products Milk, Cheese & Egg Oils and Fats **Fruits** Sugar, Jam, Honey, Chocolate and Confectionery **Food Products** n.e.c.





Dec 2021 Inflation

decreased relative to

Dec 2021 Inflation

increased relative to Dec 2021 Inflation