


was posted at

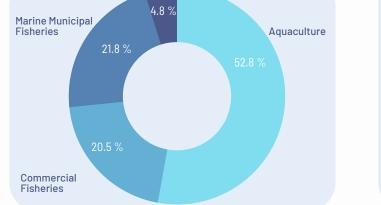
Among

the

FISHERIES SITUATION REPORT

January to December 2021

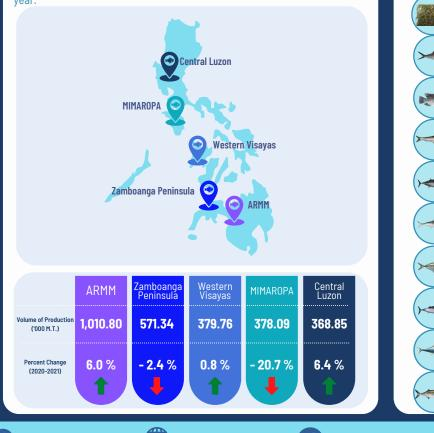




	Volume of Production ('000 M.T.)	Percent Change (2020-2021)
AQUACULTURE	2,246.32	- 3.3 % 🦊
COMMERCIAL FISHERIES	871.24	- 10.7 %
MARINE MUNICIPAL FISHERIES	927.70	- 2.6 %
INLAND FISHERIES	205.54	37.0 % 🕇

TOP PRODUCING REGIONS

The following regions recorded highest fisheries production during the year.



10 MAJOR SPECIES				
	olume of Production ('000 M.T.)			
SEAWEED	1,343.71	- 8.5 % 🖊		
MILKFISH	446.38	6.0 %		
TILAPIA	340.07	11.8 % 🕇		
BALI SARDINELLA	321.78	- 5.3 % 📕		
SKIPJACK	243.28	- 6.7 % 🖊		
	180.14	- 10.8 % 🖊		
BIG-EYED SCAD	109.35	3.9 %		
FRIGATE TUNA	94.51	- 14.5 % 🖊		
YELLOWFIN TUNA	74.06	- 22.0 % 🖊		
	50.82	- 5.3 % 🖊		
		Management DOG		







