

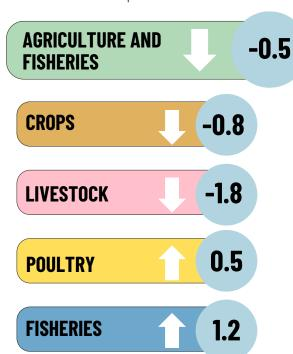
SEASONALLY ADJUSTED VALUE OF PRODUCTION IN AGRICULTURE AND FISHERIES, FIRST QUARTER 2024 At Constant 2018 Prices

As of May 2024 MAS05-IG-052024

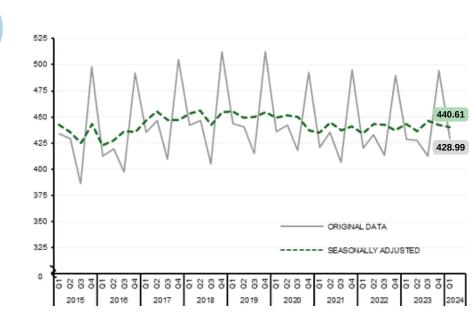
The Seasonally Adjusted Value of Production in Agriculture and Fisheries presents the performance of agriculture and fisheries without the influence of predictable seasonal patterns (e.g., holidays, vacation season, opening of classes, weather changes, and other calendar related effects).

Quarter-on-Quarter Percent Change Q4 2023 to Q1 2024

in percent

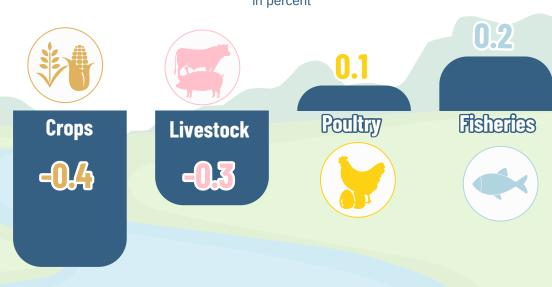


Original Data vs Seasonally Adjusted Value of Production in Agriculture and Fisheries Q1 2015 to Q1 2024 in Billion PhP



Contribution to Quarter-on-Quarter Percent Change by Subsector Q4 2023 to Q1 2024

in percent







Note: Details may not add up to total due to rounding.



