HILIPPINE LABOR AND EMPLOYMENT INDICATORS **JANUARY 2020 LABOR FORCE SURVEY**



POPULATION 15 YEARS OLD AND OVER

JAN 2020 73.0 MILLION

JAN 2019 71.9 MILLION

LABOR FORCE PARTICIPATION RATE

JAN 2020 61.7%

JAN 2019 60.3%





EMPLOYMENT RATE

JAN 2020 94.7%

JAN 2019 94.7%



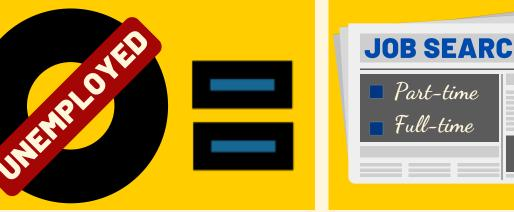


UNEMPLOYMENT RATE

JAN 2020 5.3%

JAN 2019

5.3%



UNDEREMPLOYMENT RATE

JAN 2020

14.8%

JAN 2019

15.4%






SECTOR



SERVICES 58.6%



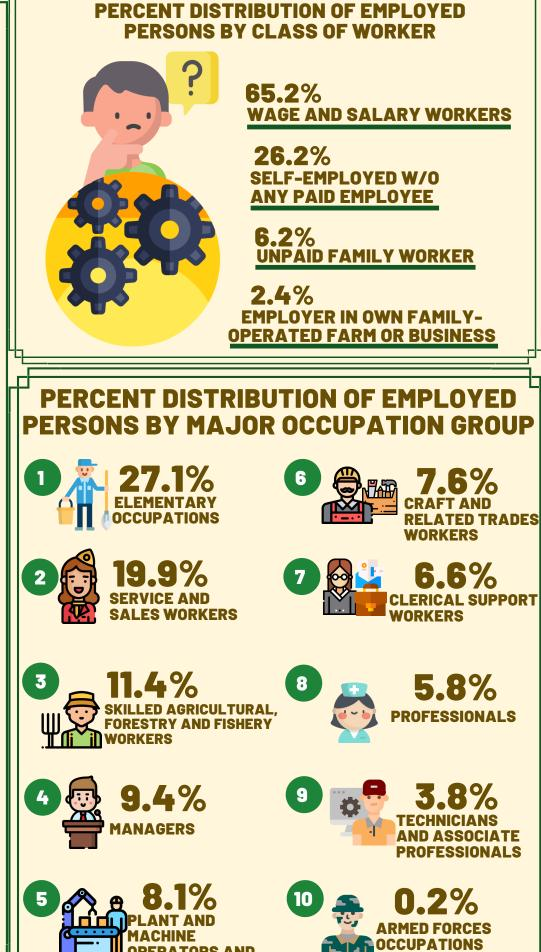
22.7%



INDUSTRY 18.8%



97.2% CORDILLERA **ADMINISTRATIVE REGION ILOCOS** CAGAYAN REGION employment rate **VALLEY** < 93.96 93.96 - 94.62 94.62 - 95.76 95.76 - 96.54 CENTRA **ALABARZON LUZON** > 96.54**BICOL** EASTERN VISAYAS WESTERN VISAYAS CENTRAL VISAYAS ARAGA NORTHERN 96.8% **NORTHERN** DAVAO REGION **MINDANAO** SOCCSKSARGE



Note: Details may not add up to totals due to rounding.

Estimates for January 2020 and January 2019 are based on the 2015 CPH-based Population Projection.

Estimates for January 2020 are preliminary and may change.











ICONS MADE BY FREEPIK FROM WWW.FLATICON.COM

OPERATORS AND **ASSEMBLERS**