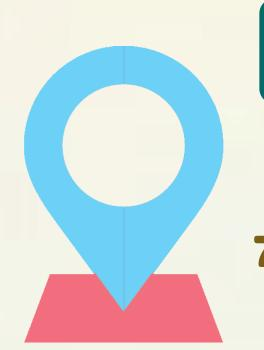
PHILIPPINE LABOR AND EMPLOYMENT INDICATORS

OCTOBER 2019 LABOR FORCE SURVEY





Population 15 Years old and Over

Oct 2019 Oct 2018

73.5 Million 71.9 Million







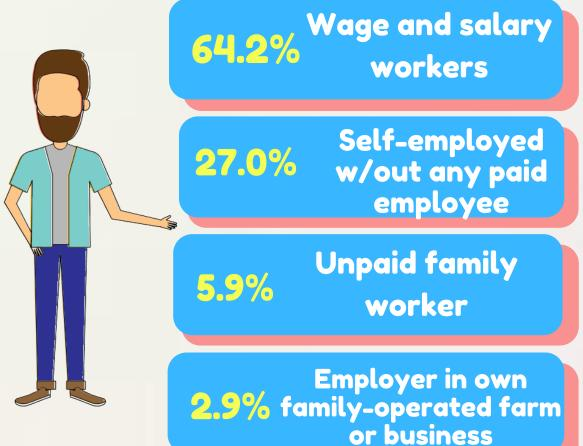


Key Indicators






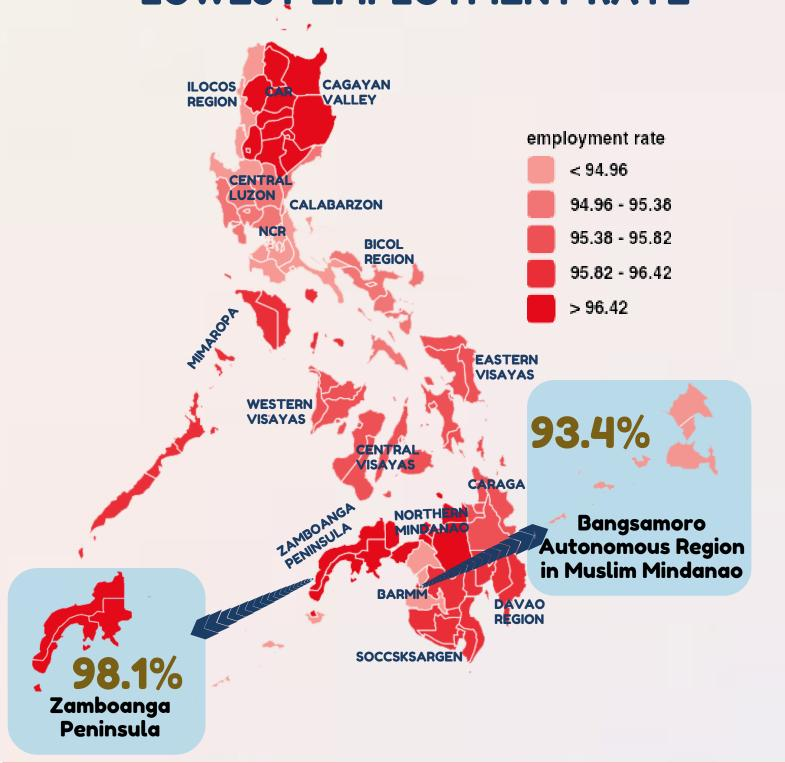
PERCENT DISTRIBUTION OF EMPLOYED PERSONS BY CLASS OF WORKER



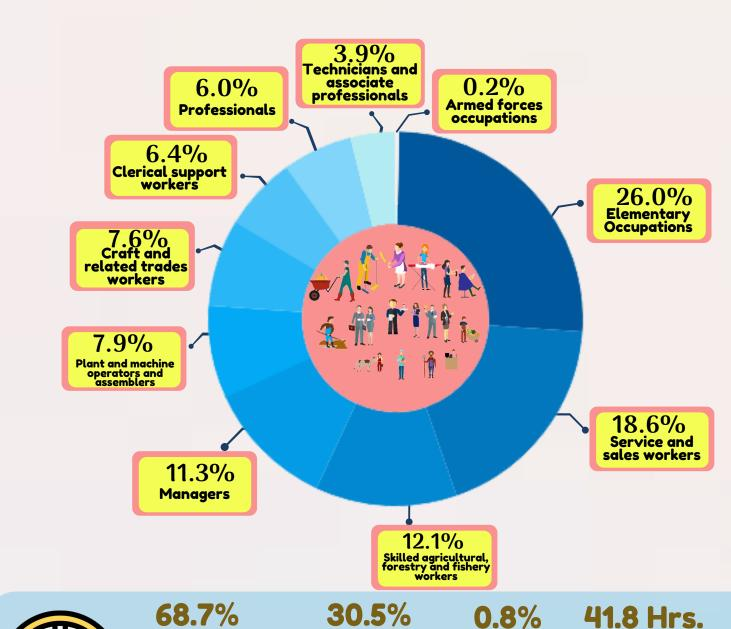
PERCENT DISTRIBUTION OF **EMPLOYED PERSONS BY SECTOR**



REGIONS WITH HIGHEST AND LOWEST EMPLOYMENT RATE



PERCENT DISTRIBUTION OF EMPLOYED PERSONS BY MAJOR OCCUPATION GROUP





68.7% **Full-time workers Employed persons** who worked for 40 hours or more per week

30.5% **Part-time workers Employed persons** who worked for less

than 40 hours per

week

Those with a job but not at

work.

41.8 Hrs.

Hours workers worked per week on average.









