

# Philippine **Statistics Authority**

# SPECIAL RELEASE

#### OFFICE OF THE NATIONAL STATISTICIAN

ISSN-2012-4872

Vol. 8 No. 23

Quezon City, Philippines

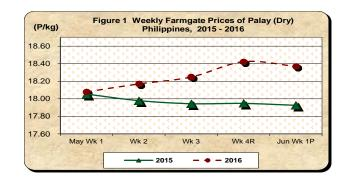
If you want to know more about these statistics write or call Price Statistics Division △ 376-19-59

PSA Website: www.psa.gov.ph

## **UPDATES ON PALAY, RICE AND CORN PRICES** June 1-7, 2016

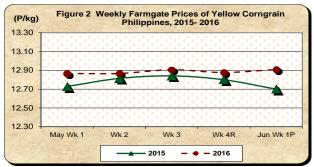
#### A. Farmgate Prices of Palay

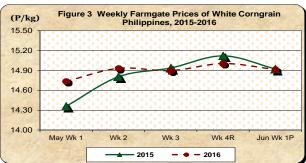
- ★ Farmgate prices of palay moves down after a series of increases
  - The average price of palay P18.37/kg went down from last week's level by 0.29 percent. It was however, higher by 2.48 percent from its level a year ago (Table 1).



# **B. Farmgate Prices of Yellow and White Corngrains**

- \* Yellow corngrain registers upward movement while white corngrain declines this week
  - The average price of yellow corngrain P12.91/kg went at up 0.25 percent compared to its last week's quotation. Similarly, its price a year ago was **higher** by 1.64 percent (Table 2).
  - The average farmgate price of white corngrain at P14.91/kg recorded reductions respective price 0.60 percent and 0.05 percent from last week and the previous year's quotations (Table 2).

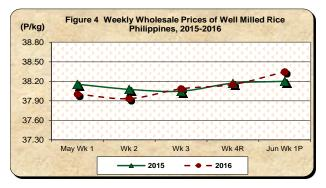


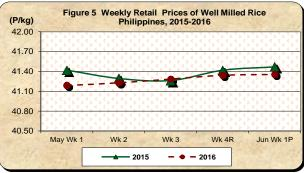


### C. Wholesale and Retail Prices of Well Milled Rice (WMR)

### **★** Well milled rice maintains price increases at both wholesale and retail trading

- Relative to last week's price level, a 0.51 percent mark-up was posted for the wholesale price of P38.35/kg during the week. Compared to a year ago level, it grew by 0.38 percent (Table 1).
- This week's average retail price of well milled rice at P41.35/kg recorded a 0.03 percent increment from a week ago level. Relative to the price for the same period last year, it went down by 0.28 percent (Table 1).

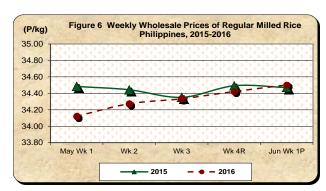


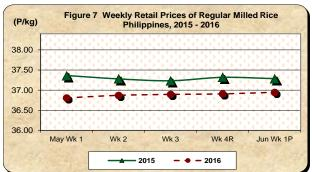


## D. Wholesale and Retail Prices of Regular Milled Rice (RMR)

# ★ Wholesale and retail prices of regular milled rice continue to increase

- The average wholesale price of regular milled rice at P34.50/kg gained by 0.23 percent from its last week's level. Compared to its price level a year ago, it picked up by 0.09 percent (Table 1).
- The average retail price of regular milled rice at P36.95/kg **inched up** by 0.11 percent from its last week's price of P36.91/kg. Its price, however, was **cheaper** by 0.91 percent from the same period last year (*Table 1*).

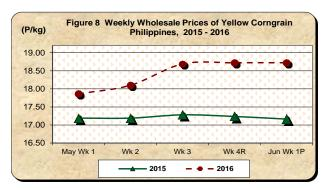


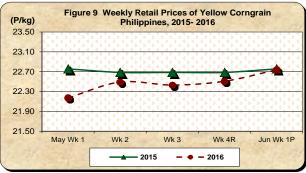


#### E. Wholesale and Retail Prices of Corngrain, Yellow

#### **★** Wholesale trade remains at last week's price level while retail trade posts price hikes

- The average wholesale price of yellow corngrain **retained** its last week's level of P18.72/kg. On the other hand, its price **scaled up** by 9.08 percent compared to the same week in 2015 (Table 2).
- The average retail price of yellow corngrain at P22.74/kg during the week exhibited price **increase** of 1.03 percent from previous week's level. Its price compared to the same period last year was **lower** by 0.08 percent (Table 2).

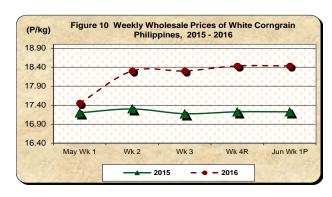




## F. Wholesale and Retail Prices of Corngrain, White

#### \* Prices at both wholesale and retail trade remain stable

- The average wholesale price of white corngrain maintained its last week's price level of P18.43/kg. Compared to its last year's quotation, a 7.01 percent growth was posted (Table 2).
- Likewise, the average retail price remained at P23.78/kg during the week. Relative to its price a year ago, it increased by 7.77 percent (Table 2).



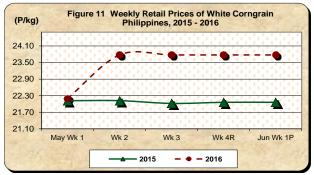


Table 1 Weekly Farmgate, Wholesale and Retail Prices of Palay and Rice in the Philippines (First Week of May 2016 to First Week of June 2016)

(Prices per Kilogram)

	Palay (Dry)				Well Milled Rice (WMR)								
	Farmgate Prices					Wholesa	le Prices		Retail Prices				
Month/Week	2016	2015	% Change		2016	2015	% Change		2016	2015	% Change		
			Annual	Weekly	2010	2013	Annual	Weekly	2010	2013	Annual	Weekly	
	(1)	(2)	(3)	(4)	(5)	(6)	(7)	(8)	(9)	(10)	(11)	(12)	
May Wk 1	18.08	18.05	0.14	0.71	38.00	38.16	-0.40	0.20	41.19	41.42	-0.56	0.03	
Wk 2	18.17	17.98	1.06	0.50	37.93	38.08	-0.37	-0.18	41.23	41.29	-0.16	0.10	
Wk3	18.25	17.94	1.69	0.43	38.09	38.05	0.10	0.40	41.28	41.26	0.05	0.14	
Wk 4 <sup>R</sup>	18.42	17.95	2.65	0.96	38.15	38.17	-0.06	0.17	41.34	41.42	-0.19	0.14	
Jun Wk 1 <sup>P</sup>	18.37	17.93	2.48	-0.29	38.35	38.20	0.38	0.51	41.35	41.47	-0.28	0.03	

Table 1- (Concluded)

	Regular Milled Rice (RMR)										
		Wholesa	le Prices		Retail Prices						
Month/Week	2016	2015	% Cr	nange	2016	2015	% Change				
	2016	2015	Annual	Weekly	2016	2015	Annual	Weekly			
	(13)	(14)	(15)	(16)	(17)	(18)	(19)	(20)			
May Wk 1	34.12	34.48	-1.05	0.22	36.81	37.36	-1.49	0.07			
Wk 2	34.27	34.44	-0.50	0.44	36.87	37.28	-1.09	0.17			
Wk3	34.33	34.35	-0.05	0.18	36.89	37.23	-0.91	0.06			
Wk 4 <sup>R</sup>	34.42	34.49	-0.20	0.26	36.91	37.32	-1.10	0.04			
Jun Wk 1 <sup>P</sup>	34.50	34.47	0.09	0.23	36.95	37.29	-0.91	0.11			

Table 2 Weekly Farmgate, Wholesale and Retail Prices of Corn in the Philippines (First Week of May 2016 to First Week of June 2016)

(Prices per Kilogram)

(Flices per Kilogram)													
	Corngrain, Yellow												
Month/Week		Farmgat	te Prices			Wholesa	le Prices		Retail Prices				
	2016	2015	% Change		2016 2015	% Change		2016	2015	% Change			
			Annual	Weekly	2016	2015	Annual	Weekly	2016	2013	Annual	Weekly	
	(1)	(2)	(3)	(4)	(5)	(6)	(7)	(8)	(9)	(10)	(11)	(12)	
May Wk 1	12.87	12.73	1.08	1.40	17.86	17.19	3.91	1.08	22.17	22.76	-2.57	0.03	
Wk 2	12.87	12.81	0.41	0.00	18.10	17.19	5.29	1.32	22.49	22.69	-0.85	1.45	
Wk3	12.91	12.84	0.51	0.31	18.69	17.28	8.14	3.25	22.43	22.69	-1.12	-0.27	
Wk 4 <sup>R</sup>	12.88	12.80	0.60	-0.22	18.72	17.24	8.62	0.18	22.51	22.69	-0.78	0.34	
Jun Wk 1 <sup>P</sup>	12.91	12.70	1.64	0.25	18.72	17.16	9.08	0.00	22.74	22.76	-0.08	1.03	

Table 2- (Concluded)

	Corngrain, White												
	Farmgate Prices					Wholesa	le Prices		Retail Prices				
Month/Week	2016	2015	% Change		2016	2015	% Change		2016	2015	% Change		
			Annual	Weekly	2010	2013	Annual	Weekly	2010	2013	Annual	Weekly	
	(13)	(14)	(15)	(16)	(17)	(18)	(19)	(20)	(21)	(22)	(23)	(24)	
May Wk 1	14.74	14.36	2.62	0.88	17.45	17.20	1.45	0.43	22.20	22.12	0.36	0.27	
Wk 2	14.93	14.80	0.86	1.33	18.30	17.30	5.78	4.87	23.78	22.12	7.48	7.09	
Wk3	14.90	14.94	-0.27	-0.24	18.30	17.18	6.55	0.00	23.78	22.02	7.97	0.00	
Wk 4 <sup>R</sup>	15.00	15.12	-0.77	0.72	18.43	17.23	7.01	0.73	23.78	22.06	7.77	0.00	
Jun Wk 1 <sup>P</sup>	14.91	14.92	-0.05	-0.60	18.43	17.23	7.01	0.00	23.78	22.06	7.77	0.00	

Source: Weekly Cereals and Fertilizers Price Monitoring (WCFPM)

Note: R-revised; P-preliminary