

SPECIAL RELEASE

Updates on Philippine Palay, Rice, and Corn Prices

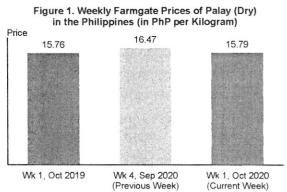
Week 1 of October 2020

Date of Releas			
Reference No.	2020-	336	

A. Farmgate Price of Palay

Farmgate price of palay declines further this week

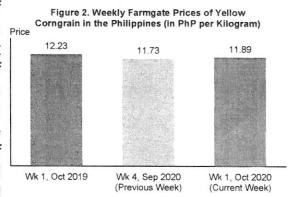
The average farmgate price of palay continued its downward movement as it decreased to PhP 15.79/kg or by 4.1 percent during the period, from its level of PhP 16.47/kg in the previous week. On the other hand, it increased at an annual rate of 0.2 percent, from its average price of PhP 15.76/kg in the same week Source: Philippine Statistics Authority of the previous year. (Table 1 and Figure 1)



B. Farmgate Prices of Yellow and White Corngrains

Farmgate price of yellow corngrain picks up while that of white corngrain drops during the week

The average farmgate price of yellow corngrain went up to Price PhP 11.89/kg or by 1.4 percent this week, from its level of PhP 11.73/kg in the previous week. However, it dropped at an annual rate of 2.8 percent relative average to its price of PhP 12.23/kg in the same period of the previous year. (Table 2 and Figure 2)

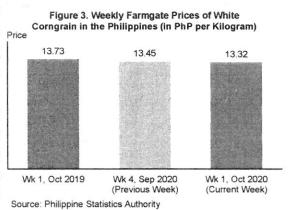


Source: Philippine Statistics Authority



PSA Complex, East Avenue, Diliman, Quezon City, Philippines 1101 Telephone: (632) 8938-5267 www.psa.gov.ph

Meanwhile, the average farmgate price of white corngrain shrank to PhP 13.32/kg or by 1.0 percent during the week, from its previous week's level of PhP 13.45/kg. Likewise, it dropped at an annual rate of 3.0 percent relative to its average price of PhP 13.73/kg during the same period of the previous year. (Table 2 and Figure 3)



C. Wholesale and Retail Prices of Well Milled Rice

Lower wholesale and retail prices of well milled rice are still observed during the week

The average wholesale price of well milled rice dipped further to PhP 37.90/kg or by 0.5 percent during the week, compared with its previous week's level of PhP 38.07/kg. Similarly, on an annual basis, it went down by 0.2 percent, from its average price of PhP 37.97/kg during the same period of the previous year. (Table 1 and Figure 4)

The average retail price of well milled rice fell to PhP 41.73/kg or by 0.6 percent this week, relative to its level of PhP 42.00/kg in the previous week. It also declined at an annual rate of 0.6 percent, from its price level of 41.96/kg in the same week of the previous year. (Table 1 and Figure 5)

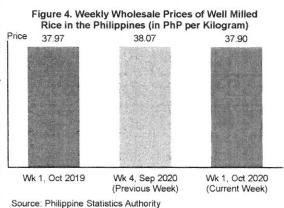


Figure 5. Weekly Retail Prices of Well Milled Rice in the Philippines (in PhP per Kilogram)

Price 41.96 42.00 41.73

Wk 1, Oct 2019 Wk 4, Sep 2020 Wk 1, Oct 2020 (Previous Week)

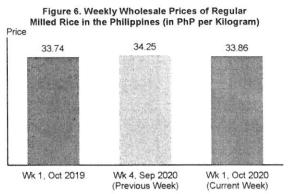
Source: Philippine Statistics Authority

D. Wholesale and Retail Prices of Regular Milled Rice

Wholesale and retail prices of regular milled rice continue their downtrends during the week

From its level of PhP 34.25/kg in the previous week, the average wholesale price of regular milled rice dropped to PhP 33.86/kg or by 1.1 percent during the week. Meanwhile, it picked up at an annual rate of 0.4 percent, from its average price of PhP 33.74/kg in the same week of the previous year. (Table 1 and Figure 6)

The average retail price of regular milled rice declined further to PhP 37.04/kg or by 0.6 percent this week, from its previous week's level of PhP 37.25/kg. Its average price, likewise, dipped at an annual rate of 0.2 percent from PhP 37.13/kg during the same week of the previous year. (Table 1 and Figure 7)



Source: Philippine Statistics Authority

Source: Philippine Statistics Authority

Figure 7. Weekly Retail Prices of Regular Milled Rice in the Philippines (in PhP per Kilogram)

37.13

37.25

37.04

Wk 1, Oct 2019

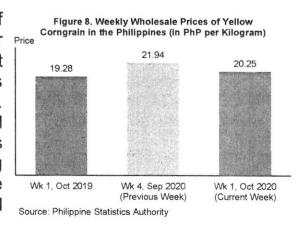
Wk 4, Sep 2020
(Previous Week)

Wk 1, Oct 2020
(Current Week)

E. Wholesale and Retail Prices of Yellow Corngrain

Wholesale price of yellow corngrain is lower while its retail price is higher during the week

The average wholesale price of yellow corngrain dropped further to PhP 20.25/kg or by 7.7 percent during the week, from its previous week's level of PhP 21.94/kg. However, it increased at an annual rate of 5.0 percent, from its average price of PhP 19.28/kg during the same week of the previous year. (Table 2 and Figure 8)



On the other hand, the average retail price of yellow corngrain inched up to PhP 25.05/kg or by 0.1 percent this week, relative to its previous week's level of PhP 25.02/kg. From its average price of PhP 24.39/kg in the same week of the previous year, it also recorded an annual increment of 2.7 percent. (Table 2 and Figure 9)



Source. Prinippine Statistics Authority

F. Wholesale and Retail Prices of White Corngrain

White corngrain posts downward price movements in both wholesale and retail trades during the week

The average wholesale price of white corngrain went down to PhP 16.58/kg or by 3.9 percent this week, from its previous week's level of PhP 17.25/kg. Similarly, it posted an annual decline of 7.7 percent, compared with its average price of PhP 17.97/kg in the same period of the previous year. (Table 2 and Figure 10)

The average retail price of white corngrain dropped to PhP 26.53/kg or by 3.1 percent this week, from its previous week's level of PhP 27.39/kg. On the other hand, it exhibited an annual increase of 1.5 percent relative to its average price of PhP 26.13/kg in the same period of the previous year. (Table 2 and Figure 11)

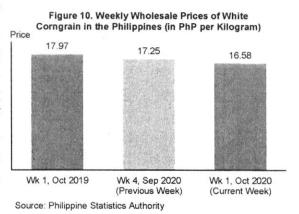


Figure 11. Weekly Retail Prices of White Corngrain in the Philippines (in PhP per Kilogram)

26.13

27.39

26.53

26.53

Wk 1, Oct 2019

Wk 4, Sep 2020
(Previous Week)

Source: Philippine Statistics Authority

DENNIS S. MAPA, Ph.D.

Undersecretary

National Statistician and Civil Registrar General