

SPECIAL RELEASE

Updates on Philippine Palay, Rice, and Corn Prices Week 5 of December 2020

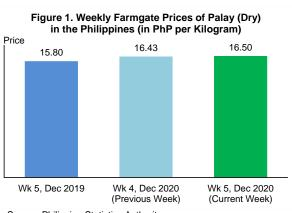
Date of Release: 19 January 2021

Reference No. 2021-038

A. Farmgate Price of Palay

Farmgate price of palay picks up further during the week

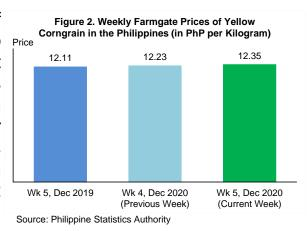
The average farmgate price of continued palay its upward Price movement as it increased further to PhP 16.50/kg or by 0.4 percent during the week, from its level of PhP 16.43/kg in the previous week. Likewise, it moved up at an annual rate of 4.4 percent from its average price of PhP 15.80/kg in the same week of the previous Source: Philippine Statistics Authority year. (Table 1 and Figure 1)



B. Farmgate Prices of Yellow and White Corngrains

Farmgate prices of yellow and white corngrains continue their upward movements during the period

The average farmgate price of yellow corngrain went up PhP 12.35/kg or by 1.0 percent this week, from its previous week's level of PhP 12.23/kg. On an annual basis, it picked up further by 2.0 percent compared with its average price of PhP 12.11/kg in the same week in 2019. (Table 2 and Figure 2)

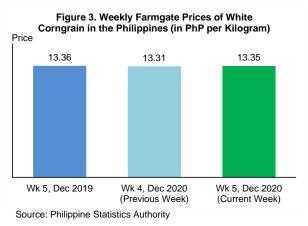




PSA Complex, East Avenue, Diliman, Quezon City, Philippines 1101 Telephone: (632) 8938-5267

www.psa.gov.ph

The average farmgate price of white corngrain inched up to PhP 13.35/kg or by 0.3 percent during the week, from its previous week's level of PhP 13.31/kg. However, it declined at an annual rate of -0.1 percent relative to its average price of PhP 13.36/kg during the same period of the previous year. (Table 2 and Figure 3)

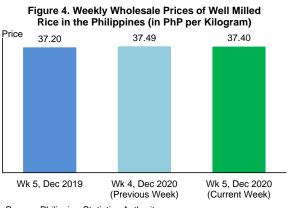


C. Wholesale and Retail Prices of Well Milled Rice

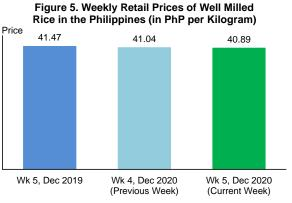
Wholesale and retail prices of well milled rice both decline during the week

The average wholesale price of well milled rice dropped to PhP 37.40/kg, or by -0.2 percent this week from its previous week's level of PhP 37.49/kg. Meanwhile, it went up at an annual rate of 0.5 percent from its average price of PhP 37.20/kg during the same period in 2019. (Table 1 and Figure 4)

The average retail price of well milled rice, likewise, went down to PhP 40.89/kg or by -0.4 percent during the period, compared with its price level of PhP 41.04/kg in the previous week. It also decreased at an annual rate of -1.4 percent from its price level of PhP 41.47/kg in the same week in 2019. (Table 1 and Figure 5)



Source: Philippine Statistics Authority



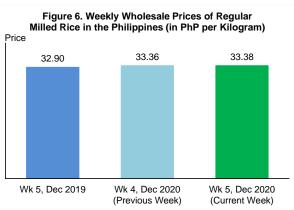
Source: Philippine Statistics Authority

D. Wholesale and Retail Prices of Regular Milled Rice

Wholesale price of regular milled rice increases while its retail price remains stable during the week

Relative to its price level of PhP 33.36/kg in the previous week, the average wholesale price of regular milled rice inched up to PhP 33.38/kg or by 0.1 percent during the week. Similarly, it continued its upward movement as its annual rate advanced by 1.5 percent from its average price of PhP 32.90/kg in the same week of the previous year. (Table 1 and Figure 6)

On the other hand, the average retail price of regular milled rice during the week at PhP 36.17/kg was the same level posted in the previous week and during the same week of the previous year. (Table 1 and Figure 7)



Source: Philippine Statistics Authority

Figure 7. Weekly Retail Prices of Regular Milled Rice in the Philippines (in PhP per Kilogram)

Price

36.17 36.17 36.17

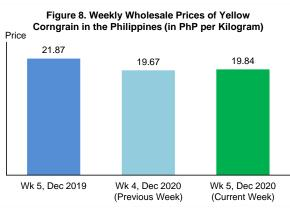
Wk 5, Dec 2019 Wk 4, Dec 2020 Wk 5, Dec 2020 (Previous Week) (Current Week)

Source: Philippine Statistics Authority

E. Wholesale and Retail Prices of Yellow Corngrain

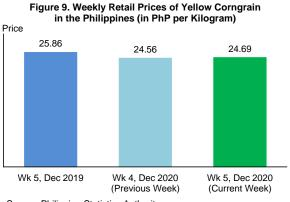
Wholesale and retail prices of yellow corngrain both register upward movements during the week

The average wholesale price of yellow corngrain moved up to PhP 19.84/kg or by 0.9 percent during the week, from its previous week's level of PhP 19.67/kg. However, it declined at annual rate of -9.3 percent from its average price of PhP 21.87/kg in the same week of the previous year. (Table 2 and Figure 8)



Source: Philippine Statistics Authority

Likewise, the average retail price of yellow corngrain went up to PhP 24.69/kg or by 0.5 percent this week, relative to its previous week's level of PhP 24.56/kg. Compared with its average price of PhP 25.86/kg in the same week of the previous year, it decreased at an annual rate of -4.5 percent. (Table 2 and Figure 9)



Source: Philippine Statistics Authority

Source: Philippine Statistics Authority

F. Wholesale and Retail Prices of White Corngrain

White corngrain exhibits higher wholesale and retail prices during the week

The average wholesale price of white corngrain advanced to PhP 16.81/kg or by 1.9 percent this week, from its previous week's level of PhP 16.49/kg. It also inched up at an annual rate of 0.1 percent compared with its average price of PhP 16.79/kg in the same period of the previous year. (Table 2 and Figure 10)

Figure 10. Weekly Wholesale Prices of White Corngrain in the Philippines (in PhP per Kilogram)

16.79

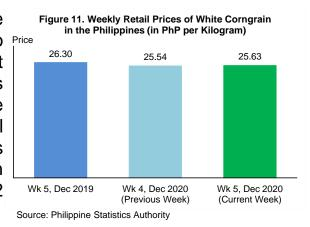
16.81

Wk 5, Dec 2019

Wk 4, Dec 2020
(Previous Week)

Wk 5, Dec 2020
(Current Week)

At the retail trade, the average price of white corngrain rose to PhP 25.63/kg or by 0.4 percent this week, from its previous week's level of PhP 25.54/kg. On the contrary, it declined at an annual of -2.6 percent relative to its average price of PhP 26.30/kg in the same period in 2019. (Table 2 and Figure 11)



DENNIS S. MAPA, Ph.D.

Undersecretary

National Statistician and Civil Registrar General