SEASONALLY ADJUSTED CONSUMER PRICE INDEX (2000=100)

Food, Beverages & Tobacco (NCR and AONCR - JULY 2008)

Fig 1a. Seasonally Adjusted CPI of FBT in NCR July 2007 to July 2008

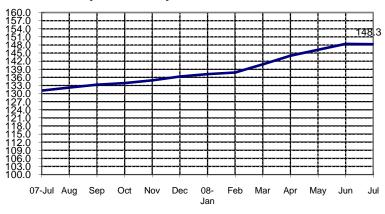


Fig 1b. Seasonally Adjusted CPI of FBT in AONCR July 2007 to July 2008

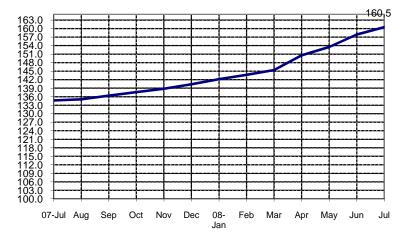


Fig 2a. Month-on-Month Change of Seasonally Adjusted CPI of FBT in NCR: July 2007 to July 2008

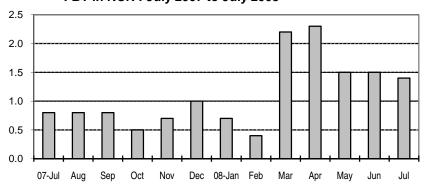
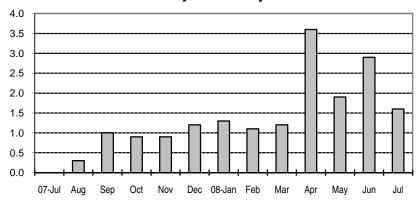


Fig 2b. Month-on-Month Change of Seasonally Adjusted CPI of FBT in AONCR: July 2007 to July 2008



SEASONALLY ADJUSTED CONSUMER PRICE INDEX (2000=100)

Non-FBT items

(NCR and AONCR - JULY 2008)

Fig 3a. Seasonally Adjusted CPI of Non-FBT in NCR July 2007 to July 2008

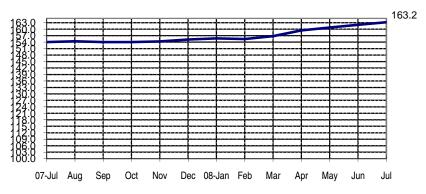


Fig 4a. Month-on-Month Change: Seasonally Adjusted CPI of Non-FBT in NCR: July 2007 to July 2008

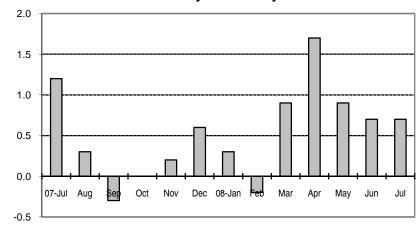


Fig 3b. Seasonally Adjusted CPI of Non-FBT in AONCR July 2007 to July 2008



Fig 4b. Month-on-Month Change of Seasonally Adjusted CPI of Non-FBT in AONCR: July 2007 to July 2008

