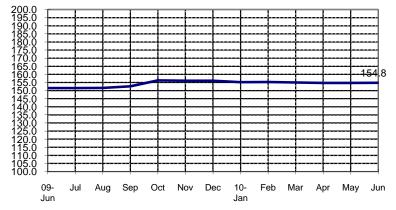
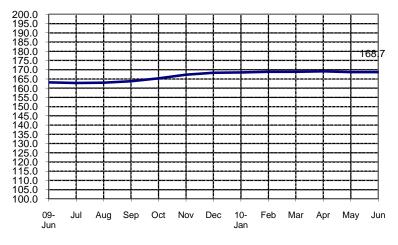
## SEASONALLY ADJUSTED CONSUMER PRICE INDEX (2000=100) Food, Beverages & Tobacco (NCR and AONCR - JUNE 2010)

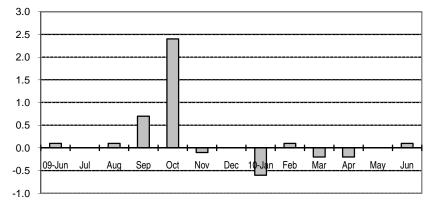
# Fig 1a. Seasonally Adjusted CPI of FBT in NCR June 2009 to June 2010



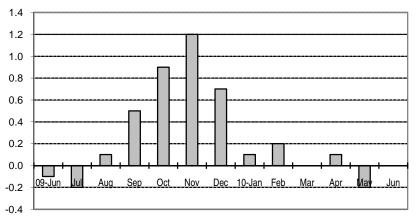
## Fig 1b. Seasonally Adjusted CPI of FBT in AONCR June 2009 to June 2010



### Fig 2a. Month-on-Month Change of Seasonally Adjusted CPI of FBT in NCR : June 2009 to June 2010

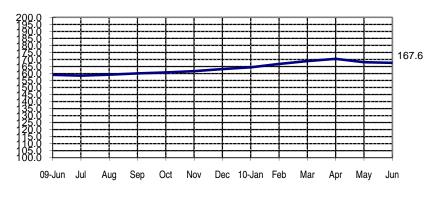


### Fig 2b. Month-on-Month Change of Seasonally Adjusted CPI of FBT in AONCR : June 2009 to June 2010

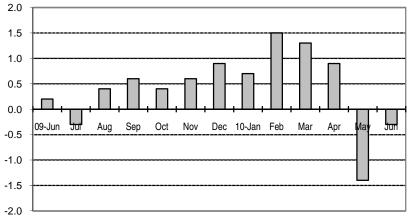


## SEASONALLY ADJUSTED CONSUMER PRICE INDEX (2000=100) Non-FBT items (NCR and AONCR - JUNE 2010)

# Fig 3a. Seasonally Adjusted CPI of Non-FBT in NCR June 2009 to June 2010



#### Fig 4a. Month-on-Month Change: Seasonally Adjusted CPI of Non-FBT in NCR : June 2009 to June 2010



#### Fig 3b. Seasonally Adjusted CPI of Non-FBT in AONCR June 2009 to June 2010

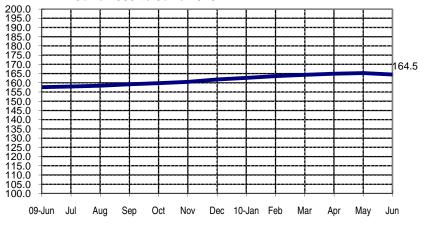


Fig 4b. Month-on-Month Change of Seasonally Adjusted CPI of Non-FBT in AONCR: June 2009 to June 2010

