## **SEASONALLY ADJUSTED CONSUMER PRICE INDEX (2000=100)**

Food, Beverages & Tobacco

(NCR and AONCR - AUGUST 2010)

Fig 1a. Seasonally Adjusted CPI of FBT in NCR August 2009 to August 2010

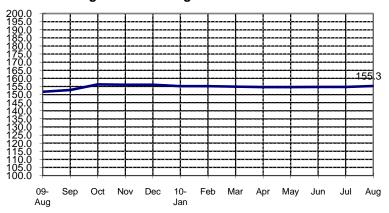


Fig 1b. Seasonally Adjusted CPI of FBT in AONCR August 2009 to August 2010

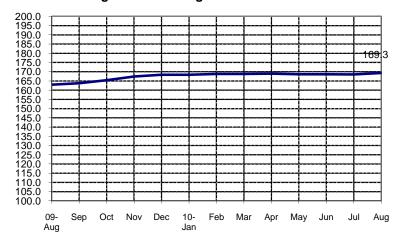


Fig 2a. Month-on-Month Change of Seasonally Adjusted CPI of FBT in NCR : August 2009 to August 2010

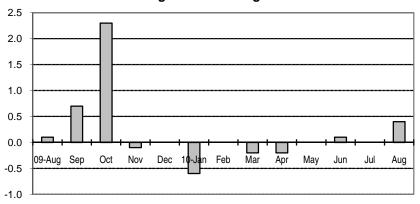
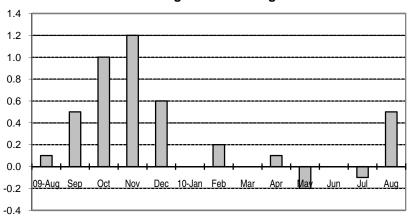


Fig 2b. Month-on-Month Change of Seasonally Adjusted CPI of FBT in AONCR : August 2009 to August 2010



## **SEASONALLY ADJUSTED CONSUMER PRICE INDEX (2000=100)**

Non-FBT items

(NCR and AONCR - AUGUST 2010)

Fig 3a. Seasonally Adjusted CPI of Non-FBT in NCR August 2009 to August 2010

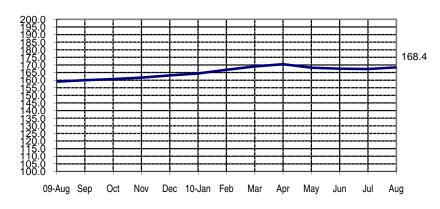


Fig 4a. Month-on-Month Change: Seasonally Adjusted CPI of Non-FBT in NCR: August 2009 to August 2010

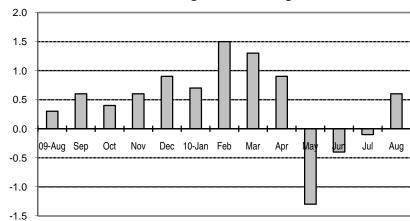


Fig 3b. Seasonally Adjusted CPI of Non-FBT in AONCR
August 2009 to August 2010

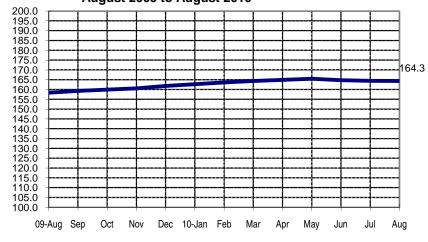


Fig 4b. Month-on-Month Change of Seasonally Adjusted CPI of Non-FBT in AONCR: August 2009 to August 2010

